SIEMENS

Product data sheet 3RF2190-1AA04



SEMICONDUCTOR RELAY 3RF2, 1-PH. WIDTH 22.5MM, 90 A 48-460 V / 24 V DC SCREW TERMINAL

General technical data:		
product brand name	SIRIUS	
product designation	solid-state relay	
Product function	zero-point switching	
Number of poles / for main current circuit	1	
Protection class IP	IP20	
Product designation / _1 / of the accessories that can be ordered	terminal cover	
Manufacturer article number / $_1$ / of the accessories that can be ordered	3RF2900-3PA88	
Product designation / _2 / of the accessories that can be ordered	power regulator	
Manufacturer article number / _2 / of the accessories that can be ordered	3RF2990-0HA16	
Product designation / _3 / of the accessories that can be ordered	converter	
Manufacturer article number / _3 / of the accessories that can be ordered	3RF2900-0EA18	
Product designation / _4 / of the accessories that can be ordered	load monitoring	
Manufacturer article number / _4 / of the accessories that can be ordered	3RF2990-0GA16	

Product designation / _5 / of the accessories that can be ordered		load monitoring, basis
Manufacturer article number / _5 / of the accessories that can be ordered		3RF2920-0FA08
Ambient temperature		
during operating	°C	-25 +60
during storage	°C	-55 + 80
Installation altitude / at a height over sea level / maximum	m	1,000
Resistance against vibration / according to IEC 60068-2-6		2g
Resistance against shock / according to IEC 60068-2-27		15g / 11 ms
Item designation		
 according to DIN 40719 extendable after IEC 204-2 / according to IEC 750 		К
according to DIN EN 61346-2		Q
Number of NC contacts / for auxiliary contacts		0
Number of NO contacts / for auxiliary contacts		0
Number of change-over switches / for auxiliary contacts		0
Main circuit:		
Number of NO contacts / for main contacts		1
Number of NC contacts / for main contacts		0
Operating current		
• at AC-1 / at 400 V / rated value	А	90
• at AC-51 / rated value	Α	88
Operating current / minimum	mA	500
Operating voltage		
• at 50 Hz / at AC / rated value	V	48 460
• at 60 Hz / at AC / rated value	V	48 460
Working area related to the operating voltage		
• at 50 Hz / for AC	V	40 506
• at 60 Hz / for AC	V	40 506
Operating frequency		
rated value	Hz	50 60
Relative symmetrical tolerance / of the operation frequency	%	10
Insulation voltage / rated value	V	600
Voltage slew rate / at the thyristor / for main contacts / maximum permissible	V/µs	1,000
Block voltage / at the thyristor / for main contacts / maximum permissible	V	1,200
Reverse current / of the thyristor	mA	10
Derating temperature	°C	40
Active power loss / total / typical	W	118

Apparent loss power / maximum	V-A	118
Resistance against the impulse current / rated value	Α	1,150
I2t-level / maximum	A²·s	6,600

Control circuit:		
Type of voltage / of the controlled supply voltage		DC
Control supply voltage / 1		
• for DC		
• initial rated value	V	15
• final rated value	V	24
Control supply voltage		
• for DC / final value for signal<0>-recognition	V	5
Control current		
• at minimum control supply voltage / for DC	mA	2
• for DC / rated value	mA	15
Fuse assignments		https://www.automation.siemens.com/cd- static/material/info/3RF21_eng.pdf

Installation/mounting/dimensions:		
Type of mounting		screw fixing
Type of fixing/fixation / series installation		Yes
Design of the thread / of the screw for fastening of the operating resource		M4
Tightening torque / of the screw for fastening of the operating resource	N∙m	1.5
Width	mm	22.5
Height	mm	85
Depth	mm	48

Connections:		
Design of the electrical connection / for main current circuit		screw-type terminals
Design of the thread / of the connection screw / for main contacts		M4
Tightening torque / for main contacts		
with screw-type terminals	N⋅m	2 2.5
Tightening torque (lbf-in) / for main contacts		
with screw-type terminals	lbf∙in	7 10.3
Type of the connectable conductor cross-section		
for main contacts		
• solid		2x (1.5 2.5 mm²), 2x (2.5 6 mm²)
finely stranded		
 with conductor end processing 		2x (1 2.5 mm²), 2x (2.5 6 mm²), 1x 10 mm²

for AWG conductors		
• for main contacts		2x (14 10)
 for auxiliary and control contacts 		1x (AWG 20 12)
for auxiliary and control contacts		
• solid		1x (0.5 2.5 mm²), 2x (0.5 1.0 mm²)
• finely stranded		
 with conductor end processing 		1x (0.5 2.5 mm²), 2x (0.5 1.0 mm²)
 without conductor final cutting 		1x (0.5 2.5 mm²), 2x (0.5 1.0 mm²)
Conductor cross section that can be connected		
• for main contacts		
• solid	mm²	1.5 6
• stranded wire		
 with conductor end processing 	mm²	1 10
for auxiliary and control contacts		
• solid	mm²	0.5 2.5
• stranded wire		
• with conductor end processing /	mm²	0.5 2.5
 without conductor final cutting 	mm²	0.5 2.5
AWG number / as coded connectable conductor cross-section / for main contacts		14 10
Design of the electrical connection / for auxiliary and control current circuit		screw-type terminals
Design of the thread / of the connection screw / of the auxiliary and control pins		M3
AWG number / as coded connectable conductor cross-section		
for auxiliary and control contacts		20 12
Skinning length / of the cable / for main contacts	mm	7
Skinning length / of the cable / for auxiliary and control contacts	mm	7
Tightening torque / for auxiliary and control contacts		
with screw-type terminals	N-m	0.5 0.6
Tightening torque (lbf-in) / for auxiliary and control contacts		
• with screw-type terminals	lbf-in	4.5 5.3

Certificates/approvals:

General Product Approval

EMC

Declaration of Conformity







other





Test Certificates

Special Test Certificate Type Test
Certificates/Test
Report

Environmental Confirmations

Further information:

Information- and Downloadcenter (Catalogs, Brochures,...)

http://www.siemens.com/industrial-controls/catalogs

Industry Mall (Online ordering system)

 $\underline{\text{http://www.siemens.com/industrial-controls/mall}}$

CAx-Online-Generator

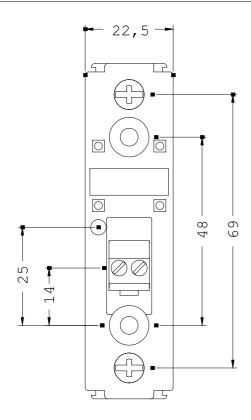
http://www.siemens.com/cax

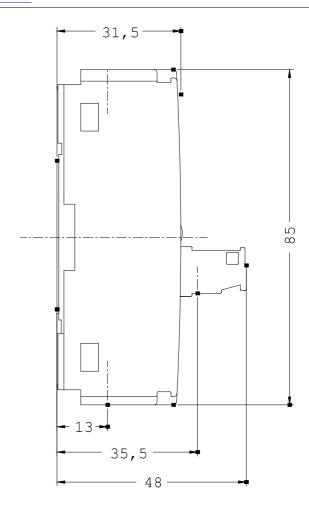
Service&Support (Manuals, Certificates, Characteristics, FAQs,...)

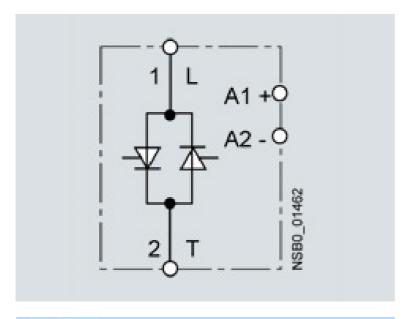
http://support.automation.siemens.com/WW/view/en/3RF2190-1AA04/all

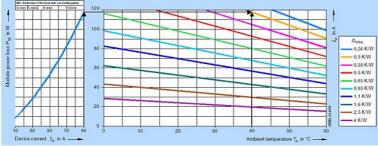
Image database (product images, 2D dimension drawings, 3D models, device circuit diagrams, ...)

http://www.automation.siemens.com/bilddb/cax_en.aspx?mlfb=3RF2190-1AA04









last change: Feb 4, 2013