Proportional pressure regulators VPPE

FESTO



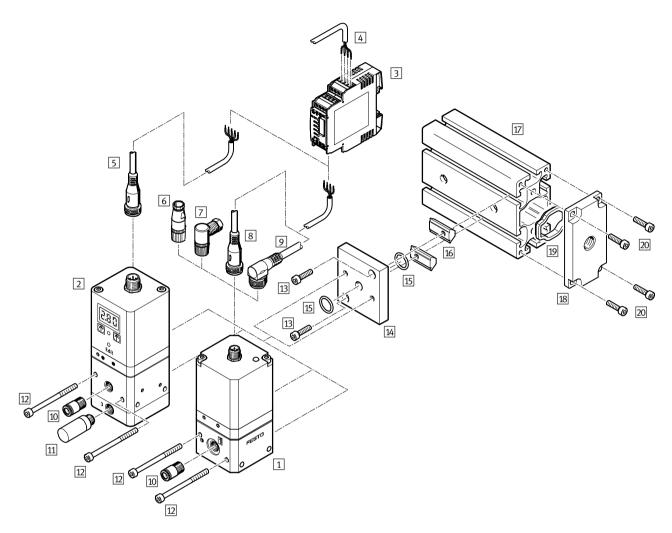
Proportional pressure regulators VPPE Product range overview



Function	Version	Pneumatic connection	Nominal size for pressurisation/	Pressure regulation range	Setpoint input		→ Page/ Internet
			exhaust		Voltage type	Current type	
			[mm]	[bar]	0 10 V	4 20 mA	
Proportional	Without disp	lay					
pressure regulator		G1/8	5/2.5	0.15 6	•	-	6
	With display						
		G1/8	5/2.5	0.02 2 0.06 6 0.1 10	•	•	10

Proportional pressure regulators VPPE Peripherals overview

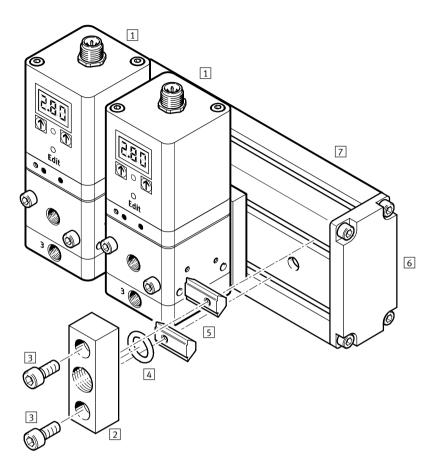




Acce	Accessories						
		Туре	Brief description	→ Page/Internet			
1	Prop. pressure regulator	VPPE	-	8			
2	Prop. pressure regulator with display	VPPE E1	-	13			
3	Setpoint module	MPZ	For generating 6+1 analogue voltage signals	8, 13			
4	Digital input/output	-	For actuating the setpoint module	-			
5	Connecting cable	SIM-M12-5GDPU	With straight plug socket for actuating the VPPEE1	13			
6	Plug socket	SIE-GD	Straight plug socket for actuating the VPPE	8			
7	Plug socket	SIE-WD-TR	Angled plug socket for actuating the VPPE	8			
8	Connecting cable	SIM-M12-4GD-5PU	With straight plug socket for actuating the VPPE	8			
9	Connecting cable	SIM-M12-4WD-5PU	With angled plug socket for actuating the VPPE	8			
10	Push-in fitting	QS	For connecting compressed air tubing with standard O.D.	quick star			
11	Silencer	U	For fitting in exhaust ports	u			
12	Socket head screw M4x55	-	For screwing the VPPE to the mounting plate	15			
13	Socket head screw M4x16	-	For screwing the mounting plate to the slot nut	15			
14	Mounting plate (set)	VAME-P5-MK	For attaching the VPPE to the mounting rail (consists of mounting	15			
			plate, slot nuts, screws and seals)				
15	O-ring	-	For sealing	15			
16	Slot nuts	-	For clamp fitting components on the mounting rail	15			
17	Mounting rail	-	Standard mounting rail as central air supply	15			
18	Compressed air supply plate (set)	VABF-P5-P3A3	For supplying compressed air (consists of compressed air supply	15			
			plate, screws and seal)				
19	Seal	-	-	15			
20	Socket head screw M5x12	-	For screwing a compressed air supply plate to the mounting rail	15			

Proportional pressure regulators VPPE Peripherals overview – Additional power supply



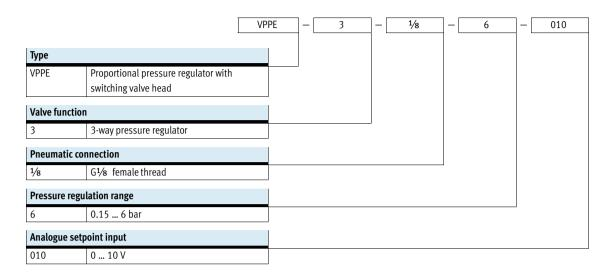


Acce	Accessories						
		Туре	Brief description	→ Page/Internet			
1	Prop. pressure regulator with display	VPPE E1	-	13			
2	Additional power supply module (set)	VABF-P5-P1A3	For supplying compressed air (consists of compressed air supply	15			
			plate, screws and seal)				
3	Socket head screw M6x20	-	For screwing a compressed air supply plate to the slot nut	15			
4	0-ring	-	For sealing	15			
5	Slot nuts	-	For clamp fitting components on the mounting rail	15			
6	End plate (set)	VABE-P5-C	For sealing the mounting rail (consists of an end plate, screws and	15			
			seal)				
7	Mounting rail	IPM-PN-08-40x80-AL	Standard mounting rail as central air supply	15			

Proportional pressure regulators VPPE without display Type codes



5



Proportional pressure regulators VPPE without display



Technical data

Flow rate 850 l/min

Variants

• Setpoint input as analogue voltage signal 0 ... 10 V

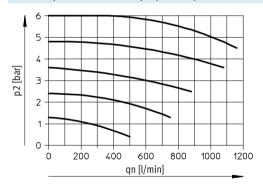
- **** - Voltage 21.6 ... 26.4 V DC

Pressure regulation range 0.15 ... 6 bar



General technical data			
Pneumatic connection 1 and 2			G½
Design, valve function			Piloted piston regulator, 3-way proportional pressure regulator, closed
Sealing principle			Soft
Actuation type			Electric
Type of control			Piloted via 2/2-way valves
Type of mounting			Via through-hole
Mounting position			Any, preferably vertical
Nominal size	Pressurisation	[mm]	5
	Exhaust	[mm]	2.5
Standard nominal flow rate		[l/min]	→ Graph
Product weight		[g]	445

Flow rate qn as a function of output pressure p2





Output pressure is maintained unregulated if the power supply cable is interrupted.

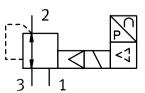
Electrical data				
Electrical connection		Plug, round design, 4-pin, M12x1		
Operating voltage range	[V DC]	21.6 26.4		
Power supply indicator		LED		
Residual ripple	[%]	10		
Max. electrical power consumption	[W]	3.6		
Setpoint input signal	[V DC]	0 10		
Switching time on/off	[ms]	550/1,300		
Protection against short circuit		For all electrical connections		
Protection against incorrect polarity		For all electrical connections		
Protection class		IP65		

M12x1 – Pin allocation for VPPE



- 1 Supply 21.6 ... 26.4 V DC
- 2 Setpoint value (–)
- 3 GND (-)
- 4 Setpoint value (+) 0 ... 10 V DC

Circuit symbol



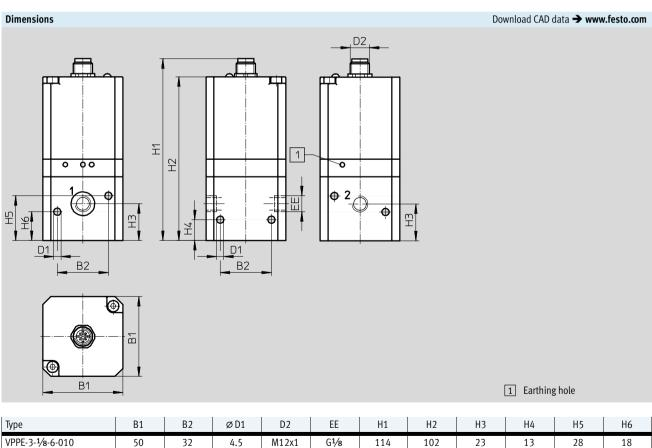
Proportional pressure regulators VPPE without display



Operating and environmental conditions					
Operating medium		Compressed air according to ISO 8573-1:2010 [7:4:4]			
		Inert gases			
Note on operating/pilot medium		Lubricated operation not possible			
Supply pressure 1	[bar]	7 8			
Pressure regulation range	[bar]	0.15 6			
Max. pressure hysteresis	[bar]	0.15			
Ambient temperature	[°C]	10 50			
Temperature of medium	[°C]	10 50			
Corrosion resistance class CRC ¹⁾		2			
CE marking (see declaration of conformity)		In accordance with EU EMC Directive ²⁾			
Certification		C-Tick			

- Corrosion resistance class 2 according to Festo standard 940 070 Components subject to moderate corrosion stress. Externally visible parts with primarily decorative surface requirements which are in direct contact with a normal industrial environment or media such as coolants or
- lubricating agents.
 For information about the applicability of the component see the manufacturer's EC declaration of conformity at: www.festo.com/sp → User documentation. If the component is subject to restrictions on usage in residential, office or commercial environments or small businesses, further measures to reduce the emitted interference may be necessary.

Information on materials	
Housing	Wrought aluminium alloy
Seals	Nitrile rubber



Proportional pressure regulators VPPE without display Ordering data

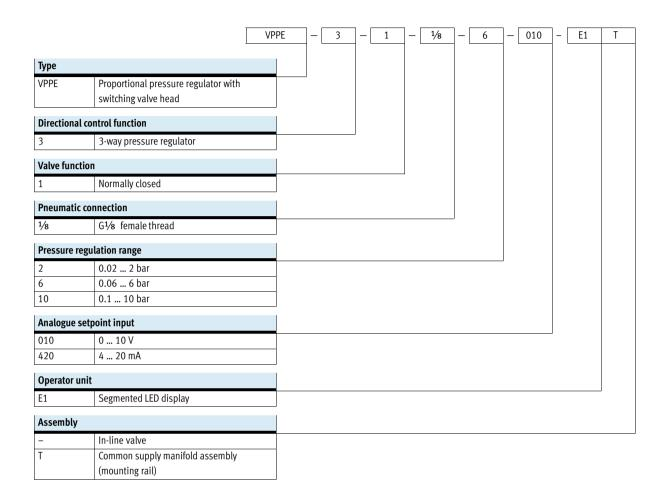


Ordering data			
	Description	Part No.	Туре
Proportional pressu	re regulator VPPE without display		
	 Pressure regulation range: 0 6 bar Pneumatic connection: G½ 	539639	VPPE-3-1/8-6-010
Plug socket with cab	ole		Technical data → Internet: nebu
	Straight socket, M12x1, 5-pin	164259	SIM-M12-4GD-5-PU
	• Open end, 4-wire, cable length 5 m		
	Angled socket, M12x1, 5-pin	164258	SIM-M12-4WD-5-PU
	Open end, 4-wire, cable length 5 m		
Plug socket			Technical data → Internet: sie-gd
	Straight socket, M12x1, 4-pin	18494	SIE-GD
	Angled socket, M12x1, 4-pin	12956	SIE-WD-TR
Setpoint module			Technical data → Internet: mpz
	Setpoint module for generating 6 + 1 analogue voltage signals	546224	MPZ-1-24DC-SGH-6-SW

Proportional pressure regulators VPPE with display



Type codes



Proportional pressure regulators VPPE with display



Technical data



Flow rate 310 ... 1,250 l/min



Voltage 21.6 ... 26.4 V DC



Pressure regulation range 0.02 ... 2 bar

0.06 ... 6 bar

0.1 ... 10 bar

Variants

- Setpoint input as analogue voltage signal 0 ... 10 V
- Setpoint input as analogue current signal 4 ... 20 mA
- Assembly as in-line valve or on mounting rail
- 3-digit LED display



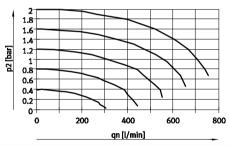
General technical data			
Pneumatic connection 1, 2, 3			G1/8
Design, valve function			Piloted diaphragm regulator, 3-way proportional pressure regulator
Sealing principle			Soft
Actuation type			Electric
Reset method			Mechanical spring
Type of control			Piloted via 2/2-way valves
Type of mounting			Via through-hole
Mounting position			Any, preferably vertical
Nominal size	Pressurisation	[mm]	5
	Exhaust	[mm]	2.5
Standard nominal flow rate		[l/min]	→ Graphs
Product weight		[g]	390

Flow rate qn as a function of output pressure p2

VPPE- ... -2- ...

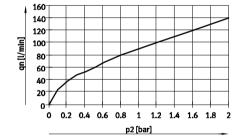




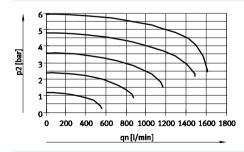




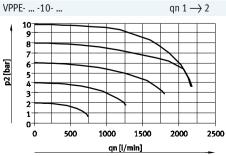
qn 1
$$\rightarrow$$
 2



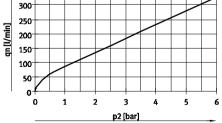




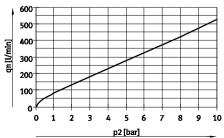




300 250







Proportional pressure regulators VPPE with display



Technical data

Electrical data			
Electrical connection			Plug, round design, 5-pin, M12x1
Operating voltage range		[V DC]	21.6 26.4
Power supply indicator			LED
Residual ripple [%]		[%]	10
Max. electrical power consumption [W]		[W]	4.2
Analogue signal range	Voltage	[V DC]	0 10
Output/input	Current	[mA]	4 20
Protection against short circuit			For all electrical connections
Switching output			PNP
Protection against incorrect polarity			For all electrical connections
Protection class			IP65

Operating and environmental conditions				
Pressure regulation range	[bar]	0.02 2	0.06 6	0.1 10
Operating medium		Compressed air ac	ccording to ISO 8573-1:201	10 [7:4:4]
		Inert gases		
Note on operating/pilot medium		Lubricated operati	ion not possible	
Supply pressure 1 ¹⁾	[bar]	3 4	6 8	6 11
Max. pressure hysteresis	[mbar]	20	30	50
FS (full scale) linearity error	[%]	± 1	·	
FS (full scale) repetition accuracy	[%]	0.5		
Temperature coefficient	[%/K]	0.04		
Duty cycle	[%]	100		
Ambient temperature [°C]		0 60		
Temperature of medium [°C]		10 50		
Corrosion resistance class [CRC]		2 ²)		
CE marking (see declaration of conformity)		To EU EMC Directiv	/e ³⁾	

- Supply pressure 1 should always be 1 bar greater than the maximum regulated output pressure.
 Corrosion resistance class 2 according to Festo standard 940 070
- Components subject to moderate corrosion stress. Externally visible parts with primarily decorative surface requirements which are in direct contact with a normal industrial environment or media such as coolants or lubricating agents.
- 3) For information about the applicability of the component see the manufacturer's EC declaration of conformity at: www.festo.com/sp > User documentation.

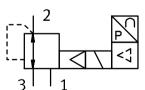
 If the component is subject to restrictions on usage in residential, office or commercial environments or small businesses, further measures to reduce the emitted interference may be necessary.

Pin allocation for VPPE with display, M12x1



- 1 Supply 21.6 ... 26.4 V DC
- 2 Setpoint value (–)
- 3 GND (-)
- 4 Setpoint value (+) 0 ... 10 V DC / 4 ... 20 mA
- 5 Actual value output or switching output (can be chosen via the control panel)

Circuit symbol



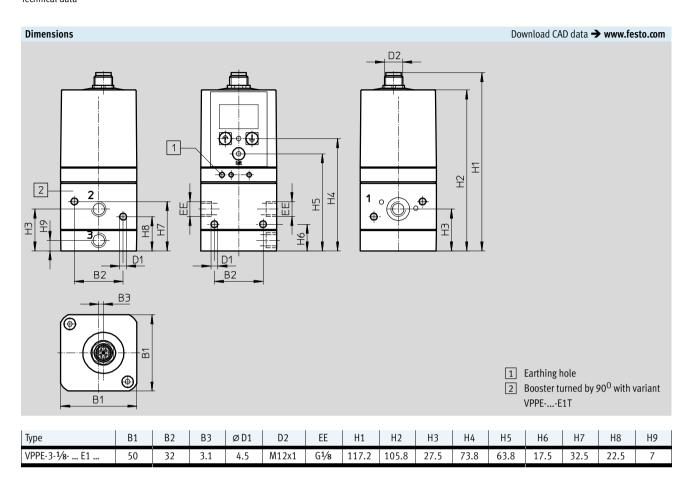
Materials	
Housing	Anodised wrought aluminium alloy
Note on materials	RoHS-compliant



Output pressure remains unregulated if the power supply cable is interrupted.

Proportional pressure regulators VPPE with display Technical data





Proportional pressure regulators VPPE with display Ordering data



Ordering data	Description		Part No.	Time							
	•		Part No.	Туре							
Proportional pressure	regulator VPPE with display										
	Voltage type 0 10 V										
	Pressure regulation range 0.02 2 bar	557771	VPPE-3-1-1/8-2-010-E1 VPPE-3-1-1/8-2-010-E1T								
	Pressure regulation range 0.06 6 bar	557772	VPPE-3-1-1/8-6-010-E1								
		567539	VPPE-3-1-1/8-6-010-E1T								
	Pressure regulation range 0.1 10 bar	Pressure regulation range 0.1 10 bar									
•		557778	VPPE-3-1-1/8-10-010-E1T								
	Current type 4 20 mA										
	Pressure regulation range 0.02 2 bar	Pressure regulation range 0.02 2 bar									
			557779	VPPE-3-1-1/8-2-420-E1T							
	Pressure regulation range 0.06 6 bar	557775	VPPE-3-1-1/8-6-420-E1								
			567540	VPPE-3-1-1/8-6-420-E1T							
	Pressure regulation range 0.1 10 bar	Pressure regulation range 0.1 10 bar									
		557780	VPPE-3-1-1/8-10-420-E1T								
Connecting cable				Technical data → Internet: nebu							
	 Straight socket, M12x1, 5-pin 	2.5 m	175715	SIM-M12-5GD-2,5-PU							
	Open end, 5-wire	5 m	175716	SIM-M12-5GD-5-PU							
		5 111	1/5/16	SIM-M12-3GD-3-PU							
Setpoint module				Technical data → Internet: mpz							
	Setpoint module for generating 6 + 1 analogue	546224	MPZ-1-24DC-SGH-6-SW								
	voltage signals										

Mounting rail for proportional pressure regulators VPPE



Technical data

General

Design

Some selected types of the pressure regulator VPPE can be screwed to a mounting rail. This has the advantage that the mounting rail can be used to create a central compressed air supply.

The air can be fed into the mounting rail:

- · at one end or
- at both ends through end plates,
- using an intermediate air supply module (in applications where an increased air rate is required).

The holes for the mounting rail must be drilled according to the assembly instructions. The pressure regulators VPPE are screwed to the mounting rail using the mounting plate. The end plates are screwed to the left and right end faces of the mounting rail. See the assembly instructions for further information:

→ Internet: vppe

Compressed air supply on the mounting rail

When using the mounting rail as a central compressed air supply, make sure that the required compressed air supply is guaranteed. Bear in mind

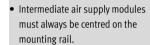
that an intermediate air supply module needs a valve position. The intermediate air supply module takes up one VPPE valve position.

Recommendation for compressed air supply

E.g. with tubing Ø 16 mm with simultaneous max. flow rate for all valves, the following applies:

Compressed air supply – number of valves:

- At one end max. 5 valves
- At both ends max. 10 valves
- With intermediate air supply module – max. 5 valves per module



 Multiple intermediate air supply modules must be evenly distributed.



Only the following types of proportional pressure regulators VPPE can be mounted on mounting rails using a mounting plate:

- Valve VPPE with LED display, VPPE-3-1/8-6-010
- Valve VPPE with display and top part rotated by 90°
 VPPE- ... –E1T

Further information on mounting proportional pressure regulators VPPE as well as intermediate air supply

modules on mounting rails can be found in the assembly instructions:

→ Internet: vppe

Mounting plate (set) materials							
Plate		Wrought aluminium alloy					
Seals		Nitrile rubber					
Screws		Steel					
Note on materials		RoHS-compliant					
Corrosion resistance class	[CRC]	2 ¹⁾					

1) Corrosion resistance class 2 according to Festo standard 940 070 Components subject to moderate corrosion stress. Externally visible parts with primarily decorative surface requirements which are in direct contact with a normal industrial environment or media such as coolants or lubricating agents.

Download CAD data → www.festo.com

Туре	B1	B2	В3	D1	ØD2	ØD3	ØD4	ØD5	H1	H2	Н3	H4	H5	Н6	L1	L2	L3	L4
VAME-P5-MK	10	4.6	1.3	M4	8	4.5	15	8	55	47.5	32.5	27.5	22.5	7.5	50	41	25	9

Mounting rail for proportional pressure regulators VPPE Ordering data



Ordering data			
	Description	Part No.	Туре
Mounting plate set			
e A	Set, consisting of:	570966	VAME-P5-MK
	• 1x mounting plate, weight: 110 g		
	2x socket head screws M4X55		
	2x socket head screws M4X16		
	• 2x slot nuts		
	• 2x O-rings		
Profile column (mounting ra			
	Made from aluminium, as central air supply,	175964	HMBS-80/40
	length: individually adaptable		
End what a set (-11)			
End plate set (closed)	For sealing the mounting rail, consisting of:	9021959	VABE-P5-C
	• 1x plate	8021858	VMDE-FJ-L
	• 1x seal		
	• 4x socket head screws M5x12		
	- 4A SOURCE HEAD SHOWS MIJAIZ		
Compressed air supply plate	e set		
/~\	With connecting thread G½,	8021859	VABF-P5-P3A3-G14
	consisting of:		
	1x plate with connecting thread G½		
	• 1x seal		
	4x socket head screws M5x12		
	With connecting thread G3/8,	8021860	VABF-P5-P3A3-G38
	consisting of:		
	• 1x plate with connecting thread G3/8		
	• 1x seal		
	4x socket head screws M5x12		
	With connecting thread G½,	8021861	VABF-P5-P3A3-G12
	consisting of:		
	• 1x plate with connecting thread G½		
	• 1x seal		
	• 4x socket head screws M5x12		
Additional power supply mo		1	
C A	Connection G ¹ / ₄ ,	8021862	VABF-P5-P1A3-G14
	consisting of:		
	• 1x plate with connecting thread G½		
	• 1x 0-ring		
	• 2x slot nuts		
	• 2x socket head screws M6x20 Connection G3/8,	8021863	VABF-P5-P1A3-G38
		0021803	VMDF-F7-F1A5-U58
	consisting of: • 1x plate with connecting thread G3/8		
	1x ptate with connecting thread 6-78 1x 0-ring		
	• 2x slot nuts		
	2x socket head screws M6x20		
	ZA SOUNCE HEAD SCIEWS WIDAZO		