Leading Innovation, Creating Tomorrow

High Torque Performance and Precise Control

0.75~22kW 3Phase 200~230Volts 0.75~160kW 3Phase 380~480Volts



Automation Equipment







User-Friendly Options

Diverse communication options, expansion I/O options, PLC options, encoder options, IP54 enclosure options





- 04 Features
- 10 Model & Type
- 11 Specifications
- 14 Dimensions

iS7 generates a more powerful performance through its superior V/F control, V/F PG, slip compensation, sensorless vector control, and PMSM (Permanent Magnetic Synchronous Motor).

The iS7 focuses on a user-friendly interface and environment-friendly features including a wide graphic LCD keypad, user & macro group support, electro-thermal functions for motor protection, and protection for input/output phase loss.



The iS7 sets the world standard for drives (VFDs) because of its features that meet all of your needs in AC drives. The iS7 offers powerful performance, flexibility through diverse options, and a more convenient and user-friendly interface. The iS7 offers more than you can imagine.







is dependable because it has high performance and reliability.



Reliabili

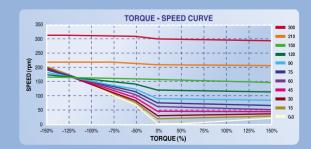
High

iS7 Feature | Reliability & High Performance

- **Powerful electric current type sensorless vector control** Our iS7 technology includes a competitive and strong low-speed torque control and a speed-precision-driven vector algorithm. Speed control range 100:1

Performa

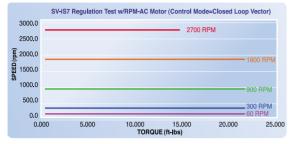
- Extremely low torque control capability: 0.1Hz/150% real torque
- Max. torque control capability within the restoration range



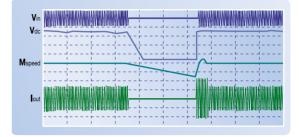
Y Sensored vector realizing precise speed/torque control

In the entire speed range including zero speed, powerful torque (more than 250%) performance is materialized through receiving Max. 200kHz frequency pulse via encoder-dedicated board.

- Speed control range 1000:1
- Instant Max. torque control capability 250%
- 50Hz speed control response



Y Ride-through (LV trip delay) for sudden power loss

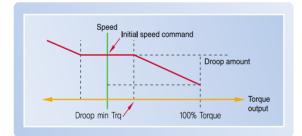


Powerful Performance

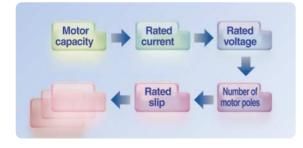
V/F control, V/F PG, slip compensation, sensorless vector control, PMSM

Automatic torque balance droop control

Droop control algorithm adjusts changeable torque driven by speed. This algorithm is easily applicable to open loop linking driving and load sharing driving.

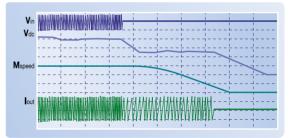


T Easy start parameter setting

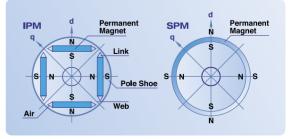


Power and flux braking for maximum deceleration

Kinetic Energy Buffering (KEB) for a stable system stop in case of power loss or failure



PMSM (Permanent Magnetic Synchronous Motor)



▲ When you purchase iS7 for the PMSM function, you should consult our sales teams since this function requires technical support.

is flexible because it is easily expandable.

User-Friendly Options


Diverse communication options, expansion I/O options, PLC options, encoder options, IP54 enclosure options


iS7 Feature | Flexibility & Expansion

Flexibility

- **y** iS7 offers options with flexibility and expendability.
 - Built-in Built in RS485 & Modbus-RTU communication
 - Profibus-DP, DeviceNet, LonWorks options
 - Expandable I/O options: Max. input 11 points, Max. output 6 points
 - PLC options: Max. input 14 points, Max. output 7 points for Master-K platform
 - Encoder options
 - IP54 enclosure options

Expansion





is convenient because it has a user friendly interface.

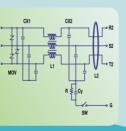


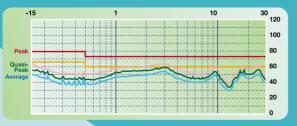
iS7 Feature | Convenience & Environment

Convenience Environment

EMC filter (in conformity with EN61800-3) built-in for protection from excessive electronic distortion







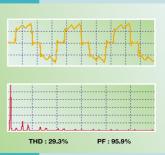
 DC reactor built-in for harmonic reduction and power factor improvement



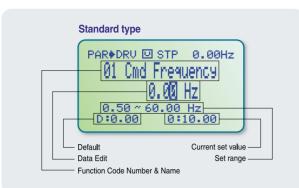
Overloading rate	110% (VT rated standard)
THD	28 ~ 37%
power factor	94 ~ 96%
IP Level	IP21
Insulation Class	155℃ (300°F)

Input current and THD analysis





Y Widened graphic LCD keypad

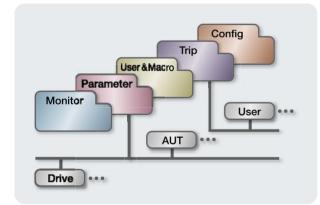


Multi-language support (5 languages)

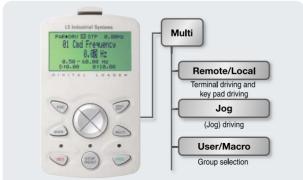


Convenience through User-friendly Interface

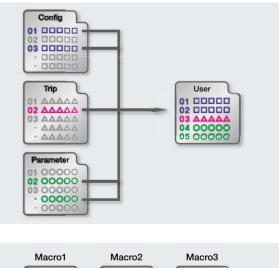


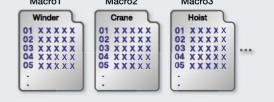


Multi-function key



Viser & macro group support



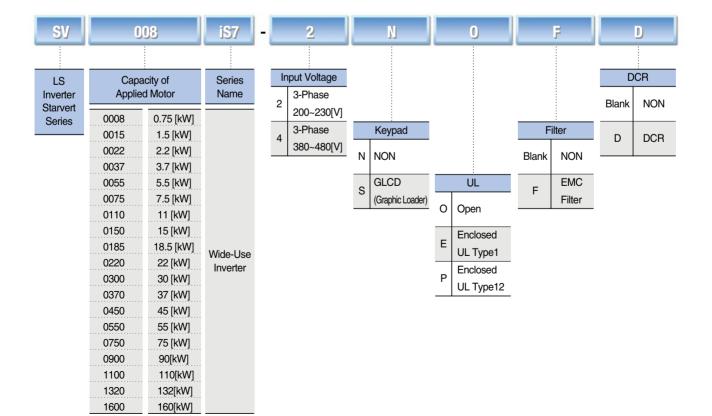


Protective functions dedicated motor control



Model and Type

Applied motors	220V class	400V class
0.75kW	 SV0008 iS7-2NOFD	 SV0008 iS7-4NOFD
1.5kW	 SV0015 iS7-2NOFD	 SV0015 iS7-4NOFD
2.2kW	 SV0022 iS7-2NOFD	 SV0022 iS7-4NOFD
3.7kW	 SV0037 iS7-2NOFD	 SV0037 iS7-4NOFD
5.5kW	 SV0055 iS7-2NOFD	 SV0055 iS7-4NOFD
7.5kW	 SV0075 iS7-2NOFD	 SV0075 iS7-4NOFD
11kW	 SV0110 iS7-2NOFD	 SV0110 iS7-4NOFD
15kW	 SV0150 iS7-2NOFD	 SV0150 iS7-4NOFD
18.5kW	 SV0185 iS7-2NOFD	 SV0185 iS7-4NOFD
22kW	 SV0220 iS7-2NOFD	 SV0220 iS7-4NOFD
30kW	 	 SV0300 iS7-4NOD
37kW	 	 SV0370 iS7-4NOD
45kW	 	 SV0450 iS7-4NOD
55kW	 	 SV0550 iS7-4NOD
75kW	 	 SV0750 iS7-4NOD
90kW	 	 SV0900 iS7-4SOD
110kW	 	 SV1100 iS7-4SOD
132kW	 	 SV1320 iS7-4SOD
160kW	 	 SV1600 iS7-4SOD



Specification

Type: SV□□□ iS7-2□		8000	0015	0022	0037	0055	0075	0110	0150	0185	0220	
	Matar Applied *1)	[HP]	1	2	3	5	7.5	10	15	20	25	30
ľ	Motor Applied *1)	[kW]	0.75	1.5	2.2	3.7	5.5	7.5	11	15	18.5	22
	Rated Capacity [kVA]	*2)	1.9	3.0	4.5	6.1	9.1	12.2	17.5	22.9	28.2	33.5
	Detect Comment [A] *3)	СТ	5	8	12	16	24	32	46	60	74	88
Rated	Rated Current [A] *3)	VT	8	12	16	24	32	46	60	74	88	124
Output	Output Frequency [Hz	0 ~ 400 [Hz] *4)										
	Output Voltage [V]	3-phase 200 ~ 230V *5)										
	Available Voltage [V]		3-phase	200 ~ 230	VAC (-15%	5 ~ +10%)						
Rated	Frequency [Hz]	Frequency [Hz]		50 ~ 60 [Hz] (±5%)								
Input	Detect Comment [A]	СТ	8.3	12.9	18.6	24	32.9	41.4	58	69	88	96
	Rated Current [A]	VT	7	10.6	14.8	21.5	28	42	52	60	75	107

■ Rated Input and Output: Input voltage of 200V class (0.75~22kW)

■ Rated Input and Output: Input voltage of 400V class (0.75~22kW)

Т	Type: SV□□□ iS7-2□		8000	0015	0022	0037	0055	0075	0110	0150	0185	0220
	Matar Applied *1)	[HP]	1	2	3	5	7.5	10	15	20	25	30
ľ	Motor Applied *1)	[kW]	0.75	1.5	2.2	3.7	5.5	7.5	11	15	18.5	22
Rated Rated	Rated Capacity [kVA]	*2)	1.9	3.0	4.5	6.1	9.1	12.2	18.3	22.9	29.7	34.3
	Detect Originat [A] *3)	СТ	2.5	4	6	8	12	16	24	30	39	45
	Rated Current [A] *3)	VT	4	6	8	12	16	24	30	39	45	61
Output	Output Frequency [Hz]		0 ~ 400 [Hz] *4)									
	Output Voltage [V]		3-phase 380 ~ 480V *5)									
	Available Voltage [V]		3-phase 380 ~ 480 VAC (-15% ~ +10%)									
Rated	Frequency [Hz]	Frequency [Hz]		50 ~ 60 [Hz] (±5%)								
Input	Detect Originant [A]	СТ	4.3	7.2	10.6	15.4	21	25.8	38.7	43.85	56.9	57.4
	Rated Current [A]	VT	3.5	5.3	7.3	10.8	13.8	22.5	26.1	33.2	40	52.2

*1) Motor Applied indicates the maximum capacity of a standard 4 pole OTIS-LG motor.

*2) Rated Capacity: the input capacity of a 200V class is based on 220V and that of a 400V class is based on 440V. The current rating is based on CT current.

*3) The output of rated current is limited according to the setting of the carrier frequency (CON-04).

*4) You can set the frequency at up to 300Hz by selecting 3, 4 Sensorless-1, Sensorless-2 as the control mode (DRV-09 Control Mode).

*5) The maximum output voltage does not go over the supplied power voltage. You can select the output voltage as you want below the supplied power voltage.



Specifications

Т	'ype: SV□□□ iS7-4□		0300	0370	0450	0550	0750	0900	1100	1320	1600	-
Motor Ar	onlied *1)	[HP]	40	50	60	75	100	120	150	180	225	-
Motor Ap	oplied	[kW]	30	37	45	55	75	90	110	132	160	-
	Rated Capacity [kVA]	*2)	46	57	69	84	116	139	170	201	248	-
Datad	Rated Rated Current [A] *3)	СТ	61	75	91	110	152	183	223	264	325	-
		VT	75	91	110	152	183	223	264	325	370	-
Output	Output Frequency [Hz]		0 ~ 400 [Hz] (Sensorless-1: 0 ~ 300Hz, Sensorless-2, Vector: 0 ~ 120Hz) *4)									
	Output Voltage [V]	3-phase 380 ~ 480V *5)										
	Available Voltage [V]	3-phase 380 ~ 480 VAC (-15% ~ +10%)										
Rated	Frequency [Hz]		50 ~ 60 [Hz] (±5%)									
Input	Dated Comment [A]	СТ	57	69	83	113	154	195	239	286	362	-
	Rated Current [A]	VT	90	109	123	162	195	237	282	350	403	-

■ Rated Input and Output: Input voltage of 400V class (30~160kW)

 $^{\star 1}\)$ Motor Applied indicates the maximum capacity of a standard 4 pole OTIS-LG motor.

*2) Rated Capacity: the input capacity of a 200V class is based on 220V and that of a 400V class is based on 440V. The current rating is based on CT current.

*3) The output of rated current is limited according to the setting of the carrier frequency (CON-04).

*4) You can set the frequency at up to 300Hz by selecting 3, 4 Sensorless-1, Sensorless-2 as the control mode (DRV-09 Control Mode).

*5) The maximum output voltage does not go over the supplied power voltage. You can select the output voltage as you want below the supplied power voltage.

Control

Control Method	V/F control, V/F PG, slip compensation, sensorless vector control, vector control		
Frequency Cotting Decolution	Digital command: 0.01Hz		
Frequency Setting Resolution	Analog command: 0.06Hz (maximum frequency: 60Hz)		
Erequency Teleropee	Digital command operation: 0.01% of the maximum frequency		
Frequency Tolerance	Analog command operation: 0.1% of the maximum frequency		
V/F Pattern	Linear, double reduction, user V/F		
Overload Capacity	CT current rating :150% for 1 minute, 200% for 22 seconds, VT current rating :110% for 1 minute		
Torque Boost	Manual torque boost, automatic torque boost		

High Torgue Performance and Precise Control - **i**S7

	calions				
(Operating Method	Selectable among keypad/terminal block/communication operation			
Energy Cotting		Analog: 0 ~ 10[V], -10 ~ 10[V], 0 ~ 20[mA]			
r	Frequency Setting	Digital: keypad			
		PID control, up-down operation, 3-wire operation, DC b	rake, frequency limit, frequency jump,		
	Depreting Euroption	second function, slip compensation, reverse rotation pr	evention, auto restart,		
, c	Operating Function	inverter by-pass, auto tune flying start, energy buffering	, power braking,		
		flux braking, leakage current reduction, MMC, easy start			
		NPN / PNP selectable			
		Function: forward operation; reverse operation; reset; external trip; emergency stop;			
	Multi-function terminal	jog operation; sequential frequency-high; medium and low; multi-level acceleration and deceleration-high;			
Input	(8 points)	medium and low; D.C. control during stop; selection of	a second motor; frequency increase;		
	P1 ~ P81 ^{*1)}	frequency decrease; 3-wire operation; change to gener	al operation during PID operation;		
		main body operation during option operation; analog co	mmand frequency fixation;		
		acceleration and deceleration stop selectable			
	Multi-function open		Below DC 24V 50mA		
	collector terminal	Inverter fault output			
Output	Multi-function		Below (N.O., N.C.) AC250V 1A,		
	relay terminal		Below DC 30V 1A		
	Analog output	0 ~ 10 Vdc (below 10mA): selectable from frequency, current, voltage, direct current voltage			

Specifications

Specifications

*1) The Functions for Multi-function terminal available according to IN-65~72 parameter setting of IN Group.

Protective Functions

	Over voltage, low voltage, over current, over current detection, inverter overheat, motor thermal protection,
Trip	phase loss protection, overload protection, communication error, frequency command loss,
	hardware failure, cooling fan failure, pre-PID failure, no motor trip, external brake trip. etc
Alarm	Stall prevention, overload, diminished load, encoder error, fan failure, keypad command loss,
	speed command loss.
	Below CT class 15 msec (VT class 8 msec): operation continues
Instantaneous Interruption *2)	(within rated input voltage, rated output)
	Over CT class 15 msec (VT class 8 msec): automatic restart

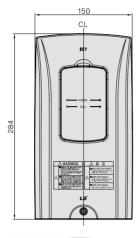
*2) Operation at the CT (Heavy Duty) current rating

Structure and Use Environment

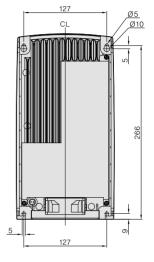
Cooling Method	Forced air blast cooling: 0.75 ~ 15kW (200/400V class), 22kW (400V class)			
	Inhalation cooling: 22kW (200V class), 30 ~ 160kW (400V class)			
Protection Structure	Below 75kW: Open Type(IP21), UL Enclosed Type 1(Option)			
Protection Structure	Over 90kW: Open Type(IP20), UL Enclosed Type 1(Option)			
	CT (Heavy Duty) load: -10 ~ 50°C (14 ~ 122°F) with no ice or frost			
Surrounding Temperature	VT (Normal Duty) load: -10~ 40°C (14 ~ 122°F) with no ice or frost			
	(It is recommended that you use less than 80% load when you use VT load at 50°C (122°F))			
Preservation Temperature	-20 ~ 65°C (-4 ~ 149°F)			
Surrounding Humidity	Below 90% RH of relative humidity (with no dew formation)			
Altitude, Vibration	Below 1,000m (3280 ft), below 5.9m/sec 2 (19.36 ft/sec 2, 0.6G)			
Environment	There should be no corrosive gas, flammable gas, oil mist or dust.			



SV0008 ~ 0037iS7 (200V/400V)





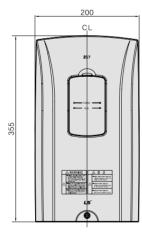


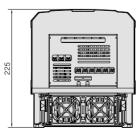
200		
1	,	


Applied inverters	W (mm)	H (mm)	D (mm)	W (kg)	
SV0008iS7-2/4	150		000		
SV0015iS7-2/4		284			
SV0022iS7-2/4		204	200	5.5	
SV0037iS7-2/4					

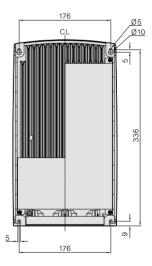
* The weight above represents the total weight including EMC filter and DCL.

SV0055 ~ 0075iS7 (200V/400V)







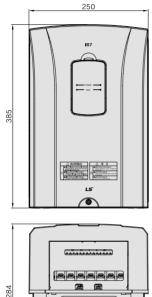


Applied inverters	W (mm)	H (mm)	D (mm)	W (kg)	
SV0055iS7-2/4	200	055	005	10	
SV0075iS7-2/4	200	355	225	10	

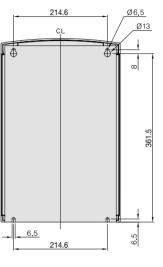
High Torgue Performance and Precise Control -

Dimensions

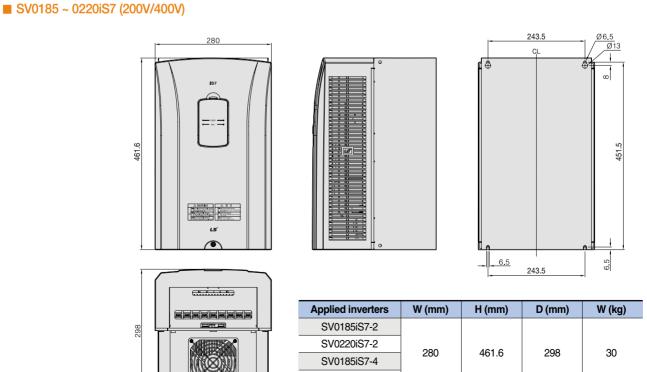
SV0110 ~ 0150iS7 (200V/400V)







Applied inverters	W (mm)	H (mm)	D (mm)	W (kg)	
SV0110iS7-2/4	250	385	284	20	
SV0150iS7-2/4					
* The weight above represents the total weight including EMC filter and DCL.					



SV0220iS7-4

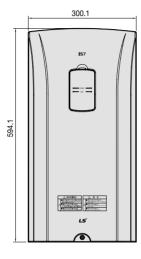
 * The weight above represents the total weight including EMC filter and DCL.


<u>'</u>

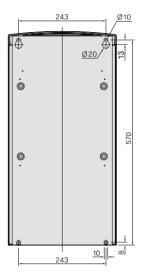
iS7 Series |15



SV0300 ~ 0450iS7 (400V)





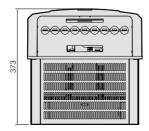



303	

Applied inverters	W (mm)	H (mm)	D (mm)	W (kg)
SV0300iS7-4				
SV0370iS7-4	300.1	594.1	303	41
SV0450iS7-4				

* The weight above represents the total weight including EMC filter and DCL.

SV0550 ~ 0750iS7 (400V)





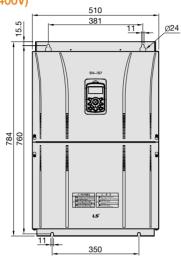


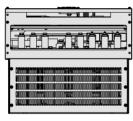
Applied inverters	W (mm)	H (mm)	D (mm)	W (kg)
SV0550iS7-4	370.1	000	070	<u></u>
SV0750iS7-4	370.1	663	373	63

High Torgue Performance and Precise Control -

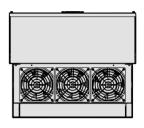
Dimensions

SV0900 ~ 1100iS7 (400V)





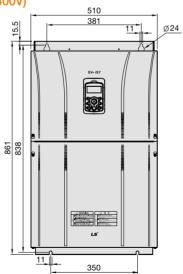
42	422.6					
	• • •					
00000000000000000000000000000000000000	•	:				




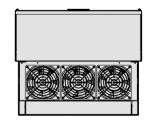
Applied inverters	W (mm)	H (mm)	D (mm)	W (kg)
SV0900iS7-4	510	784	400	101
SV1100iS7-4	510	704	423	101

* The weight above represents the total weight including EMC filter and DCL.







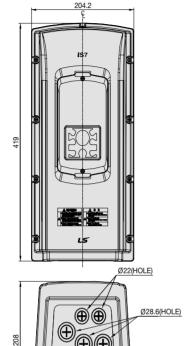


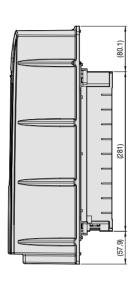
•	••••••••••••••••••••••••••••••••••••••
° <u>⊌∃⊢⊢⊢</u> ∟́	

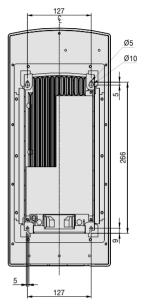
Applied inverters	W (mm)	H (mm)	D (mm)	W (kg)
SV1320iS7-4	510	061	400	114
SV1600iS7-4	510	861	423	114







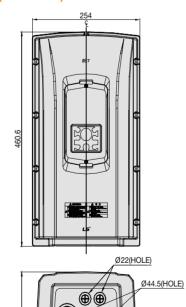




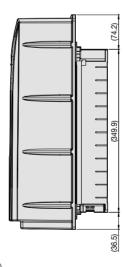
Applied inverters	W (mm)	H (mm)	D (mm)	W (kg)
SV0008iS7-2/4	204		208	6.7
SV0015iS7-2/4		419		
SV0022iS7-2/4				
SV0037iS7-2/4				

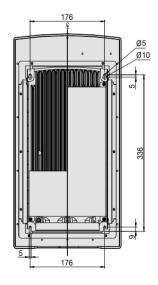
* The weight above represents the total weight including EMC filter and DCL.

SV0055 ~ 0075iS7 (200V/400V)



Ø35(HOLE)



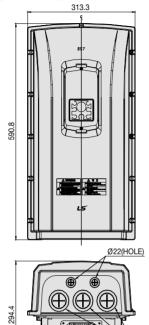


Applied inverters	W (mm)	H (mm)	D (mm)	W (kg)
SV0055iS7-2/4	254	461	232	9.5
SV0075iS7-2/4				9.6

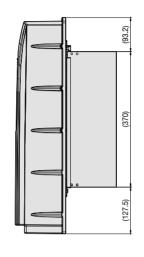
* The weight above represents the total weight including EMC filter and DCL.

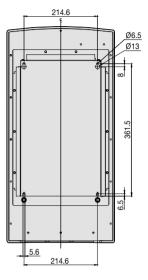
232.3

SV0110 ~ 0150iS7 (200V/400V)



Ø51(HOLE)

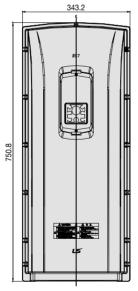


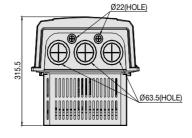


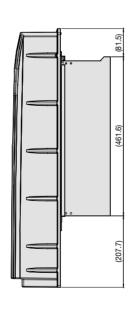
Applied inverters	W (mm)	H (mm)	D (mm)	W (kg)
SV0110iS7-2/4	313	591	294	19.6
SV0150iS7-2/4				19.9

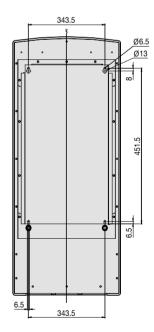
* The weight above represents the total weight including EMC filter and DCL.

SV0185 ~ 0220iS7 (200V/400V)









Applied inverters	W (mm)	H (mm)	D (mm)	W (kg)
SV0185iS7-2	343			29.9
SV0220iS7-2		571	316	29.9
SV0185iS7-4		571	510	27.1
SV0220iS7-4				21.1

Leading Innovation, Creating Tomorrow



· For your safety, please read user's manual thoroughly before operating.

- · Contact the nearest authorized service facility for examination, repair, or adjustment.
- Please contact qualified service technicians when you need maintenance. Do not disassemble or repair by yourself!

Any maintenance and inspection shall be performed by the personnel having expertise concerned.

© 2008.2 LS Industrial Systems Co.,Ltd. All rights reserved.

www.lsis.biz

Global Network

- LS Industrial Systems (Middle East) FZE >> Dubai, U.A.E. Address: LOB 19 JAFZA VIEW TOWER Room 205, Jebel Ali Freezone P.O. Box 114216, Dubai, United Arab Emirates
- Tel: 971-4-886 5360 Fax: 971-4-886-5361 e-mail: hwyim@lsis.biz • Dalian LS Industrial Systems Co., Ltd. >> Dalian, China Address: No.15, Liaohexi 3-Road, Economic and Technical Development zone, Dalian 116600, China Tel: 86-411-8273-7777 Fax: 86-411-8730-7560 e-mail: lixk@lsis.com.cn
- LS Industrial Systems (Wuxi) Co., Ltd. >> Wuxi, China Address: 102-A , National High & New Tech Industrial Development Area, Wuxi, Jiangsu, 214028, P.R.China Tel: 86-510-8534-6666 Fax: 86-510-522-4078 e-mail: xuhg@lsis.com.cn
- LS-VINA Industrial Systems Co., Ltd. >> Hanoi, Vietnam Address: Nguyen Khe - Dong Anh - Ha Noi - Viet Nam Tel: 84-4-882-0222 Fax: 84-4-882-0220 e-mail: srjo@lsisvina.com
- LS-VINA Industrial Systems Co., Ltd. >> Hochiminh , Vietnam Address: 41 Nguyen Thi Minh Khai Str. Yoco Bidg 4th Floor, Hochiminh City, Vietnam Tel: 84-8-3822-7941 Fax: 84-8-3822-7942 e-mail: sbpark@lsisvina.com
- LS Industrial Systems Tokyo Office >> Tokyo, Japan Address: 16FL, Higashi-Kan, Akasaka Twin Tower 17-22, 2-chome, Akasaka, Minato-ku Tokyo 107-8470, Japan Tel: 81-3-3582-9128 Fax: 81-3-3582-2667 e-mail: jschuna@lsis.biz
- LS Industrial Systems Shanghai Office >> Shanghai, China Address: Room E-G, 12th Floor Huamin Empire Plaza, No.726, West Yan'an Road Shanghai 200050, P.R. China Tel: 86-21-5237-9977 (609) Fax: 89-21-5237-7191 e-mail: jinhk@lsis.com.cn
- LS Industrial Systems Beijing Office >> Beijing, China Address: B-Tower 17FL.Beijing Global Trade Center B/D. No.36, BeiSanHuanDong-Lu, DongCheng-District, Beijing 100013, P.R. China
- Tel: 86-10-5825-6025,7 Fax: 86-10-5825-6026 e-mail: cuixiaorong@lsis.com.cn • LS Industrial Systems Guangzhou Office >> Guangzhou, China
- Address: Room 1403,14F, New Poly Tower,2 Zhongshan Liu Road,Guangzhou, P.R. China Tel: 86-20-8326-6764 Fax: 86-20-8326-6287 e-mail: linsz@lsis.biz
- LS Industrial Systems Chengdu Office >> Chengdu, China Address: 12Floor, Guodong Building, No52 Jindun Road Chengdu, 610041, P.R. China Tel: 86-28-8612-9151 Fax: 86-28-8612-9236 e-mail: yangcf@lsis.com.cn
- LS Industrial Systems Qingdao Office >> Qingdao, China Address: 7B40,Haixin Guangchang Shenye Building B, No.9, Shandong Road Qingdao 26600, P.R. China Tel: 86-532-8501-6568 Fax: 86-532-583-3793 e-mail: lirj@lsis.com.cn

LS Industrial Systems Co., Ltd.

HEAD OFFICE

LS Tower 1026-6, Hogye-dong, Dongan-gu, Anyang-si, Gyeonggi-do 431-848, Korea

Europe	+82-2-2034-4376 / ywsohn@lsis.biz
Middle East	+82-2-2034-4901 / bonseongk@lsis.biz
■South West Asia	+82-2-2034-4645 / sungkyup@lsis.biz
South East Asia	+82-2-2034-4707 / ohpark@lsis.biz
■CIS	+82-2-2034-4913 / jinhkang@lsis.biz
America	+82-2-2034-4377 / younsupl@lsis.biz

Specifications in this catalog are subject to change without notice due to continuous product development and improvement.